CONTRACT AUDIT

OKLAHOMA HORSE RACING COMMISSION AUDIT REPORT OF GAMING OPERATIONS WILL ROGERS DOWNS AND REMINGTON PARK

November 2013





Oklahoma State Auditor & Inspector Gary A. Jones, CPA, CFE OKLAHOMA HORSE RACING COMMISSION AUDIT REPORT OF GAMING OPERATIONS WILL ROGERS DOWNS AND REMINGTON PARK NOVEMBER 2013

This publication, issued by the Oklahoma State Auditor and Inspector's Office as authorized by 74 O.S. § 212, has not been printed, but is available on the agency's website (www.sai.ok.gov) and in the Oklahoma Department of Libraries Publications Clearinghouse Digital Collection, pursuant to 74 O.S. § 3105.B.

.

Oklahoma State Auditor & Inspector

2300 N. Lincoln Blvd. • State Capitol, Room 100 • Oklahoma City, OK 73105 • Phone: 405.521.3495 • Fax: 405.521.3426

December 12, 2013

TO THE MEMBERS OF THE OKLAHOMA HORSE RACING COMMISSION

Transmitted herewith is the Audit Report of Gaming Operations for Will Rogers Downs and Remington Park for the month of November 2013. The report is the result of our monitoring and data accumulation in accordance with the State Auditor and Inspector's contract with the Oklahoma Horse Racing Commission (OHRC) and Title 3A of the Oklahoma Statutes for Gaming.

The goal of the State Auditor and Inspector is to promote accountability and fiscal integrity in state and local government. Maintaining our independence as we provide this service to the taxpayers of Oklahoma is of utmost importance.

We wish to take this opportunity to express our appreciation for the assistance and cooperation extended to our Office during our engagement.

Sincerely,

GARY A. JONES, CPA, CFE

Sony afto

OKLAHOMA STATE AUDITOR & INSPECTOR

TABLE OF CONTENTS

	PAGE
STATE AUDITOR AND INSPECTOR LETTER	4
TOTAL GAMING REVENUE	5
COMPARISON OF PRIOR MONTH AND PRIOR YEAR MONTH	6
YEAR TO DATE GAMING TOTALS	7
WILL ROGERS DOWNS REVENUE	8
REMINGTON PARK REVENUE	9
PRIOR TWELVE MONTH GRAPH	10

Oklahoma State Auditor & Inspector

2300 N. Lincoln Blvd. • State Capitol, Room 100 • Oklahoma City, OK 73105 • Phone: 405.521.3495 • Fax: 405.521.3426

TO THE MEMBERS OF THE OKLAHOMA HORSE RACING COMMISSION

We performed an audit in accordance with the OHRC Gaming Contract and Title 3A of the Oklahoma Statutes for Gaming. The information presented in this report is derived from gaming data obtained from the gaming vendors and licensees located at Will Rogers Downs and Remington Park for the month of September 2013.

Because our procedures do not constitute an audit conducted in accordance with generally accepted auditing standards, we do not express such an opinion on the information. This report relates only to this information and does not extend to any financial statements of the racetracks or racinos.

In planning and performing these procedures, we considered the internal control structure of the gaming departments; however, our procedures were substantially less in scope than the procedures we would have applied if we had been engaged to express an opinion on the internal controls. Accordingly, we do not express an opinion on their internal control structure.

Sincerely,

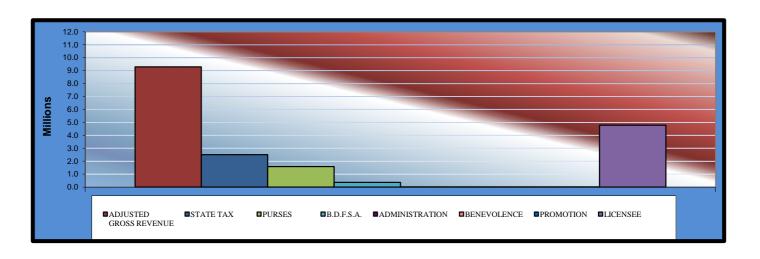
GARY A. JONES, CPA, CFE

OKLAHOMA STATE AUDITOR & INSPECTOR

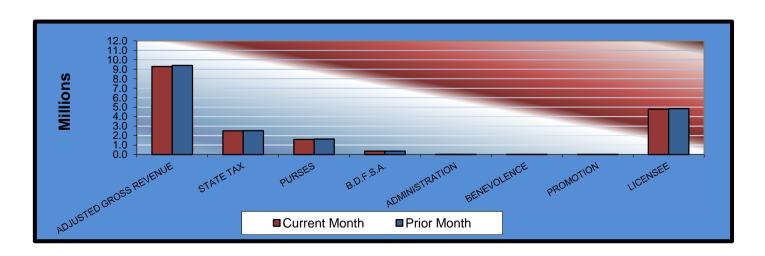
December 12, 2013

Sony afto

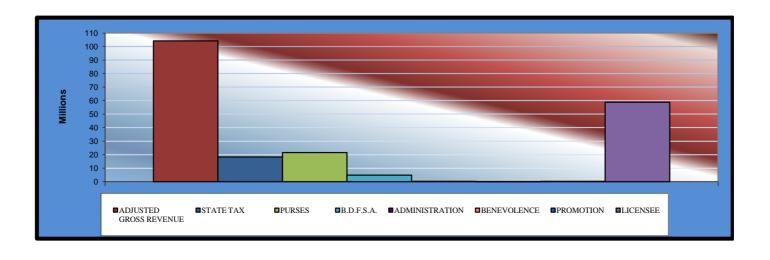
Gaming Days This Month Opening Date	TOTAL 60	WILL ROGERS DOWNS 30 12/09/05	REMINGTON PARK 30 11/21/05
Adjusted Gross Revenue	<u>\$9,286,833.51</u>	<u>\$1,428,476.48</u>	<u>\$7,858,357.03</u>
State Tax Higher Education Trust Fund Education Reform	300,042.57 2,200,312.19	17,141.72 125,705.93	282,900.85 2,074,606.26
Purse Fund Purses			
Thoroughbred	795,438.84	186,416.19	609,022.65
Quarterhorse	704,642.59	170,667.23	533,975.36
Paint & Appaloosa	88,509.49	18,963.03	69,546.46
Breeding Development Fund			
Special Account			
Thoroughbred	179,665.64	22,498.50	157,167.14
Quarterhorse	172,951.46	17,355.99	155,595.47
Paint & Appaloosa	9,000.96	1,928.44	7,072.52
<u>Administration</u>			
Thoroughbred	10,001.07	2,142.71	7,858.36
Quarterhorse	9,000.96	1,928.44	7,072.52
Paint & Appaloosa	1,000.11	214.27	785.84
<u>Benevolence</u>			
Thoroughbred	5,000.54	1,071.36	3,929.18
Quarterhorse	4,500.48	964.22	3,536.26
Paint & Appaloosa	500.06	107.14	392.92
<u>Promotions</u>			
Thoroughbred	10,001.07	2,142.71	7,858.36
Quarterhorse	9,000.96	1,928.44	7,072.52
Paint & Appaloosa	1,000.11	214.27	785.84
Licensee	\$4,786,264.41	\$857,085.89	\$3,929,178.52



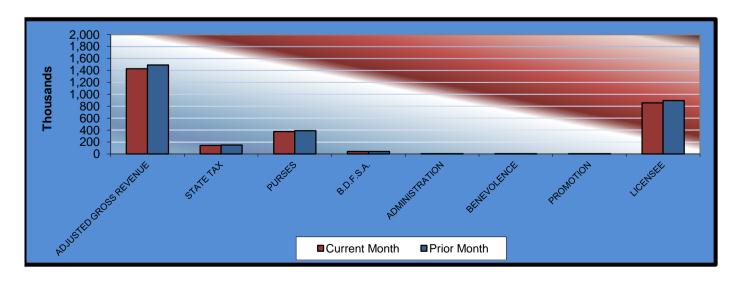
	TOTAL	PRIOR MONTH	% CHANGE	PRIOR YEAR	% CHANGE
Gaming Days	60	62	-3.23%	60	0.00%
Opening Date					
	•	•		•	
Adjusted Gross Revenue	\$9,286,833.51	\$9,408,600.49	-1.29%	\$9,207,468.46	0.86%
State Tax					
Higher Education Trust Fund	300,042.57	302,934.96	-0.95%	295,126.85	1.67%
Education Reform	2,200,312.19	2,221,523.04	-0.95%	2,164,263.60	1.67%
Purse Fund					
Purses					
Thoroughbred	795,438.84	824,004.88	-3.47%	809,220.50	-1.70%
Quarterhorse	704,642.59	716,118.12	-1.60%	703,669.23	0.14%
Paint & Appaloosa	88,509.49	89,862.07	-1.51%	88,186.65	0.37%
Breeding Development Fund	·			·	
Special Account					
Thoroughbred	179,665.64	166,000.94	8.23%	162,327.36	10.68%
Quarterhorse	172,951.46	174,887.12	-1.11%	170,723.86	1.30%
Paint & Appaloosa	9,000.96	9,138.51	-1.51%	8,968.14	0.37%
<u>Administration</u>					
Thoroughbred	10,001.07	10,153.91	-1.51%	9,964.60	0.37%
Quarterhorse	9,000.96	9,138.51	-1.51%	8,968.14	0.37%
Paint & Appaloosa	1,000.11	1,015.39	-1.50%	996.46	0.37%
<u>Benevolence</u>					
Thoroughbred	5,000.54	5,076.94	-1.50%	4,982.30	0.37%
Quarterhorse	4,500.48	4,569.26	-1.51%	4,484.07	0.37%
Paint & Appaloosa	500.06	507.70	-1.50%	498.23	0.37%
<u>Promotions</u>					
Thoroughbred	10,001.07	10,153.91	-1.51%	9,964.60	0.37%
Quarterhorse	9,000.96	9,138.51	-1.51%	8,968.14	0.37%
Paint & Appaloosa	1,000.11	1,015.39	-1.50%	996.46	0.37%
Licensee	\$4,786,264.41	\$4,853,361.33	-1.38%	\$4,755,159.27	0.65%



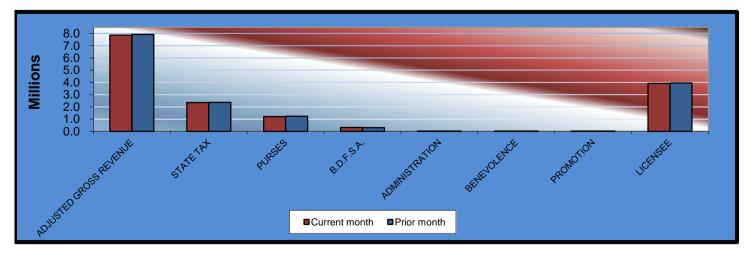
Gaming Days This Year Opening Date	<u>TOTAL</u> 668	WILL ROGERS DOWNS 334 12/09/05	REMINGTON PARK 334 11/21/05
Adjusted Gross Revenue	\$104,128,734.40	\$17,307,262.28	\$86,821,472.12
State Tax			
Higher Education Trust Fund	2,193,260.15	207,687.14	1,985,573.01
Education Reform	16,083,907.70	1,523,039.07	14,560,868.63
Purse Fund			
Purses			
Thoroughbred	10,915,188.02	2,041,097.72	8,874,090.30
Quarterhorse	9,466,929.19	1,868,660.16	7,598,269.03
Paint & Appaloosa	1,197,248.94	207,628.91	989,620.03
Breeding Development Fund			
Special Account			
Thoroughbred	2,274,842.61	246,339.39	2,028,503.22
Quarterhorse	2,404,098.38	190,033.23	2,214,065.15
Paint & Appaloosa	121,754.15	21,114.80	100,639.35
<u>Administration</u>			
Thoroughbred	135,282.36	23,460.89	111,821.47
Quarterhorse	121,754.15	21,114.80	100,639.35
Paint & Appaloosa	13,528.24	2,346.09	11,182.15
<u>Benevolence</u>			
Thoroughbred	67,641.18	11,730.47	55,910.71
Quarterhorse	60,877.03	10,557.39	50,319.64
Paint & Appaloosa	6,764.12	1,173.06	5,591.06
<u>Promotions</u>	405.000.00	00.400.00	444.004.4=
Thoroughbred	135,282.36	23,460.89	111,821.47
Quarterhorse	121,754.15	21,114.80	100,639.35
Paint & Appaloosa	13,528.24	2,346.09	11,182.15
Licensee	\$58,795,093.43	\$10,884,357.38	\$47,910,736.05

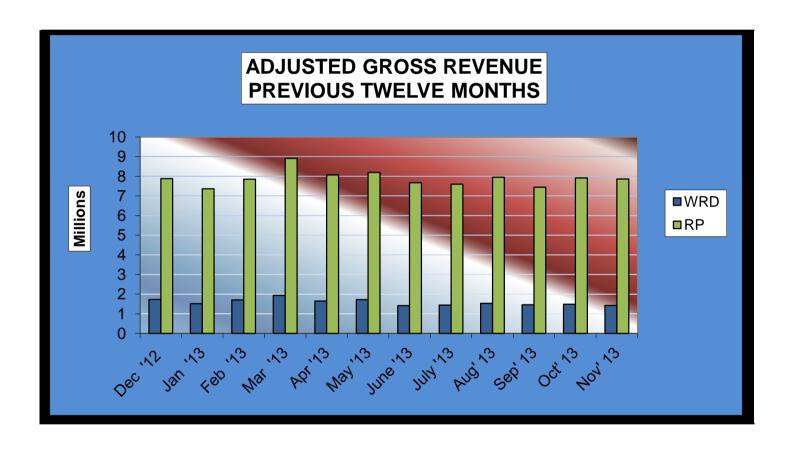


Will Rogers Downs	CURRENT MONTH	PRIOR MONTH	% CHANGE	November 2012	% CHANGE
Gaming Days Opening Date	30 12/09/05	31	-3.23%	30	0.00%
Adjusted Gross Revenue	\$ 1,428,476.48	\$1,490,610.76	-4.17%	\$1,514,250.44	-5.66%
State Tax					
Higher Education Trust Fund	17,141.72	17,887.33	-4.17%	18,171.00	-5.66%
Education Reform	125,705.93	131,173.75	-4.17%	133,254.04	-5.66%
Purse Fund					
<u>Purses</u>					
Thoroughbred	186,416.19	194,524.70	-4.17%	197,609.68	-5.66%
Quarterhorse	170,667.23	178,090.72	-4.17%	180,915.07	-5.66%
Paint & Appaloosa	18,963.03	19,787.86	-4.17%	20,101.67	-5.66%
Breeding Development Fund					
Special Account					
Thoroughbred	22,498.50	23,477.12	-4.17%	23,849.44	-5.66%
Quarterhorse	17,355.99	18,110.92	-4.17%	18,398.14	-5.66%
Paint & Appaloosa	1,928.44	2,012.32	-4.17%	2,044.24	-5.66%
<u>Administration</u>					
Thoroughbred	2,142.71	2,235.92	-4.17%	2,271.38	-5.66%
Quarterhorse	1,928.44	2,012.32	-4.17%	2,044.24	-5.66%
Paint & Appaloosa	214.27	223.59	-4.17%	227.14	-5.67%
<u>Benevolence</u>					
Thoroughbred	1,071.36	1,117.96	-4.17%	1,135.69	-5.66%
Quarterhorse	964.22	1,006.16	-4.17%	1,022.12	-5.66%
Paint & Appaloosa	107.14	111.80	-4.17%	113.57	-5.66%
<u>Promotions</u>					
Thoroughbred	2,142.71	2,235.92	-4.17%	2,271.38	-5.66%
Quarterhorse	1,928.44	2,012.32	-4.17%	2,044.24	-5.66%
Paint & Appaloosa	214.27	223.59	-4.17%	227.14	-5.67%
Licensee	\$ 857,085.89	\$894,366.46	-4.17%	\$908,550.26	-5.66%



Remington Park	CURRENT MONTH	PRIOR MONTH	% CHANGE	November 2012	% CHANGE
Gaming Days	30	31	-3.23%	30	0.00%
Opening Date	11/21/05				
Adjusted Gross Revenue	7,858,357.03	7,917,989.73	-0.75%	\$7,693,218.02	2.15%
State Tax					
	000 000 05	005 047 00	0.750/	070 055 05	0.450/
Higher Education Trust Fund	282,900.85	285,047.63	-0.75%	276,955.85	2.15%
Education Reform	2,074,606.26	2,090,349.29	-0.75%	2,031,009.56	2.15%
Purse Fund					
Purses					
Thoroughbred	609,022.65	629,480.18	-3.25%	611,610.82	-0.42%
Quarterhorse	533,975.36	538,027.40	-0.75%	522,754.16	2.15%
Paint & Appaloosa	69,546.46	70,074.21	-0.75%	68,084.98	2.15%
Breeding Development Fund	,	,		,	
Special Account					
Thoroughbred	157,167.14	142,523.82	10.27%	138,477.92	13.50%
Quarterhorse	155,595.47	156,776.20	-0.75%	152,325.72	2.15%
Paint & Appaloosa	7,072.52	7,126.19	-0.75%	6,923.90	2.15%
Administration					
Thoroughbred	7,858.36	7,917.99	-0.75%	7,693.22	2.15%
Quarterhorse	7,072.52	7,126.19	-0.75%	6,923.90	2.15%
Paint & Appaloosa	785.84	791.80	-0.75%	769.32	2.15%
<u>Benevolence</u>					
Thoroughbred	3,929.18	3,958.98	-0.75%	3,846.61	2.15%
Quarterhorse	3,536.26	3,563.10	-0.75%	3,461.95	2.15%
Paint & Appaloosa	392.92	395.90	-0.75%	384.66	2.15%
<u>Promotions</u>					
Thoroughbred	7,858.36	7,917.99	-0.75%	7,693.22	2.15%
Quarterhorse	7,072.52	7,126.19	-0.75%	6,923.90	2.15%
Paint & Appaloosa	785.84	791.80	-0.75%	769.32	2.15%
Licensee	3,929,178.52	3,958,994.87	-0.75%	\$3,846,609.01	2.15%







OFFICE OF THE STATE AUDITOR & INSPECTOR 2300 N. LINCOLN BOULEVARD, ROOM 100 OKLAHOMA CITY, OK 73105-4896

WWW.SAI.OK.GOV